

OMAN ARAB BANK SAOG

Investor Presentation

1H 2022 Results

Disclaimer

The information, statements and opinions set out in this presentation and accompanying discussion ("this Presentation") are for informational and reference purposes only and do not constitute a public offer for the purposes of any applicable law or an offer to sell or solicitation of any offer to purchase any securities or other financial instruments or to engage in any trading strategy and should not be relied upon or considered as an advice in making any investment decisions.

This Presentation, which does not purport to be comprehensive nor render any form of legal, tax, investment, accounting, financial or other advice, has been provided by Oman Arab Bank SAOG ("the Bank") and has not been independently verified by any person. You should consult your own advisers as to legal, tax, investment, accounting, financial or other related matters concerning any investment in any securities. No responsibility, liability or obligation is accepted by the Bank or its shareholders, directors, officers, employees, agents or advisors as to or in relation to this Presentation (including the accuracy, completeness or sufficiency thereof) or any other written or oral information made available or any errors contained therein or omissions there from, and any such liability is expressly disclaimed.

This Presentation may contain forward-looking statements. All statements other than statements of historical fact are statements that could be considered forward-looking statements; they include statements about the Bank's beliefs and expectations and the assumptions underlying them.

These statements are based on plans, estimates and projections as they are currently available to the management of the Bank. Forward-looking statements therefore speak only as of the date they are made. The Bank does not intend or assume any obligation to update these forward-looking statements. By their very nature, forward-looking statements involve risks and uncertainties. Many factors could therefore cause the actual results to differ materially from those contained in any forward-looking statement. Such factors include, among others, changes in general economic and business conditions, changes in currency exchange rates and interest rates, introduction of competing products by other companies, potential defaults of borrowers or trading counterparties, the implementation of the Bank's strategic initiatives, lack of acceptance of new products or services by the Bank's targeted customers, inability to meet efficiency and cost reduction objectives, changes in business strategy and other factors.

This Presentation may contain non-IFRS financial details.

This Presentation and discussion are for information purposes only. Any recipients of this Presentation must not communicate, reproduce, distribute or disclose through any media or refer to them publicly or privately, in whole or in part anytime without a written consent from the Bank.

By accepting delivery of this Presentation, the recipients agree to accept any bound by the statements, restrictions and limitation set forth herein.

- 1 Operating Environment
- 2 Oman Arab Bank Overview
- 3 Financial Performance
- 4 Appendix

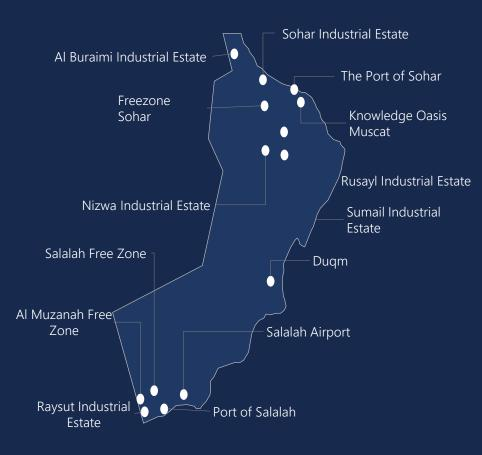


- 1 Operating Environment
- 2 Oman Arab Bank Overview
- 3 Financial Performance
- 4 Appendix



Sultanate of Oman - Overview





- 2nd largest country by area in the GCC.
- Strategically placed at the mouth of the Arabian Gulf
- Stable political system
- Independent, pragmatic foreign policy, good relations with Oman's neighbours and globally



Oman Economy

Population



- 60% Omani
- 40% Expats

Inflation





Repo rate Foreign reserves





1H22 Budget Surplus



- Vs. deficit of OMR
 1,109 Mn in 1H21.
- Vs. deficit of OMR
 1.5 Bn in FY 2022
 Budget.

1H22 AVG Oil Price



- Vs. 53 \$/bbl in 1H21.
- Vs. 50 \$/bbl in FY 2022 Budget.

2022 GDP Growth Estimate



- Estimate by IMF as of Jun 2022.
- Vs. 3% Real GDP Growth in 2021.
- 2.2% expected over next years

S&P

- BB -
- Stable

Fitch

- BB
- Stable

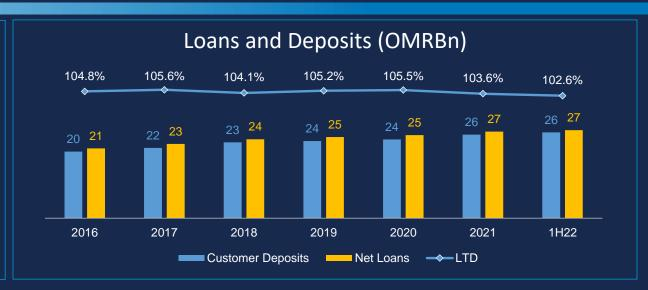
Moody's


- Ba3
- Stable



Oman Banking Sector







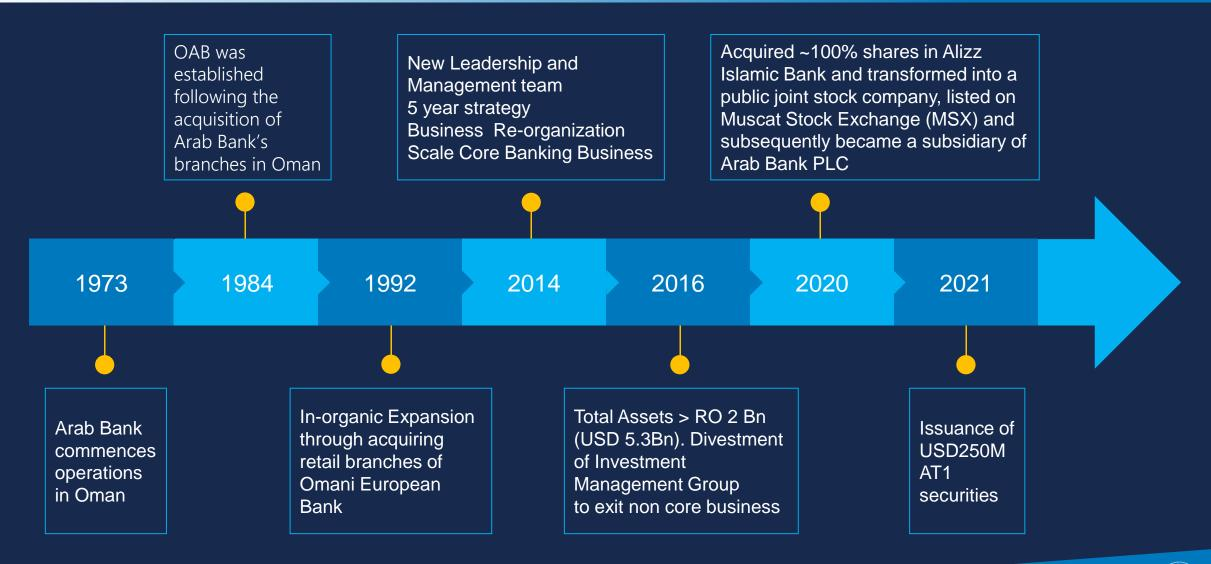




- 1 Operating Environment
- 2 Oman Arab Bank Overview
- 3 Financial Performance
- 4 Appendix



Evolution Footsteps





Ownership Structure

- One of the largest financial institutions in the Middle East
- +600 branches across five continents and 28 countries
- Covering key financial markets including London, Dubai, Singapore, Geneva, Paris, Frankfurt, Sydney and Bahrain.
- USD4.4Bn market cap
- USD10.2Bn total equity



- One of the largest publicly listed investment companies in the MENA region
- Diversified portfolio into Banking, Insurance, Leasing, Real Estate, Education, Private Equity and Investment Banking
- USD0.6Bn market cap



The Board of Directors





Mr. Rashad Al Zubair - Chairman

Current:

Chairman - Zubair Corporation, Deputy Chairman - Barr Al Jissah Resorts Co, Deputy Chairman and Founder Member of Muscat University, Member -Oman Centre for Governance and Sustainability

Previous:

President, Zubair Automotive Group, Deputy Chairman - Oman Business Council, Chairman -Oman German Friendship Association, Director -**Capital Market Authority**



Mr. Abdulaziz Al Balushi - Director

Current:

Chief Executive Officer - OMINVEST, Chairman -Oman Electricity Transmission Company

Previous:

CEO, Ahli bank SAOG, Deputy CEO - National Bank of Oman

Board Member in ONIC Holding and Al Ahlia Insurance Company

"Second Best CEO in the Arab Banking World" -Forbes Magazine, November 2012

"Chief Executive Office of the Year" - Oman Economic Review, 2019



Mr. Nasri Malhame - Director

Current:

Board member in Banque Du Crédit National-Lebanon, Arab Tunisian Bank, AB Fund Managers-Guernsey, Ubhar Capital SAOC, Oman, and Chambre de commerce Arabo-Suisse, Geneva.

Chief Executive Officer, Arab Bank (Switzerland)



Mr. Wahbe Tamari - Deputy Chairman

Current:

Chairman - Arab Bank Switzerland, Chairman -Arabia Insurance Company Chairman - Watmar & Partners SA., Board Member in Arab Bank Plc, Sucafina SA, Solidere International, LIFE (Lebanese International Finance Executives and Tamari Foundation



Ms. Randa Sadik - Director

Current:

Chief Executive Officer - Arab Bank, Chairperson -Arab Tunisian Bank Vice Chairman - Arab Bank Australia, Board

Member - Arab Investment Bank S.A.L.-Lebanon, Chairman - Al Arabi for Finance Holding co. S.A.L.-Lebanon, Chairman of the Management Committee - Al-Arabi Investment Group

Previous:

Group General Manager, National Bank of Kuwait



Mr. Imad Sultan - Director

Current:

Vice Chairman & Deputy Managing Director - W. J. Towell & Co. LLC, Chairman - Towell Engineering Services Co. LLC, Chairman -Enhance Operating Company, Board Member in Towell Auto Centre LLC, General Electric & Trading Company LLC, Nestle Oman LLC and **Towell Properties**



Board Member in National Bank of Oman, OMINVEST and Oman Tennis Association



Mr. Walid Samhouri - Director

Current:

Executive Vice President, Jordan Country Head, Arab Bank, Chairman - Arab Sudanese Bank, Board Member - Arab Tunisian Bank

Previous:

SVP, Credit Group - Gulf, Egypt, Subsidiaries & Associates, Arab Bank, Board Member, Arab Bank Syria and Al Wehda Bank Libya



Mr. Yasir Aqil Badri - Director

- Mubadala Investment Company

Current:

Previous:

Vice President, Financial Services Unit, Mubadala **Investment Company**

Corporate M&A - Mubadala Investment Company

and Financial Risk Management, Corporate Treasury



Mr. Mohammed Al Ghanma - Director

Current:

Executive Vice President and Head of Credit Division – Arab Bank

Previous:

Global Head of Corporate and Investment Banking - Arab Bank, various roles in Saudi American Bank, United Saudi Bank, Banque Saudi Fransi, Gulf International Bank and Cairo Amman Bank

Previous:

and Executive Director - Private Banking and

Trade Finance, BNP Paribas-Geneva

Business Segments

Retail Banking

- Primarily positioned as the bank of choice for retail customers with a strong customer centric approach through physical and digital channels
- Wide range of products and services including deposits, credit cards, bancassurance, various types of loans
- Focused on developing a consolidated market position; imparting quality service to "ELITE" high net worth clients and affluent segment "Advantage" providing exclusive and unique value and services
- Significant investments in technology with 92% of transactions are executed through digital channels

Corporate Banking

- Seeks to deliver financial solutions and corporate credit facilities tailored to meet the needs of every type of business and industry
- Highly experienced account relationship managers serve the Bank's corporate customers
- Offers a wide range of diversified products including but not limited to Project Finance, Small and Medium Enterprises Loans, Working Capital Facilities, Term Loans, Contracts and Equipment Finance, Import and Export Finance, Cash Management

Treasury & Fls

- Manages the Bank's liquidity, market, FX and interest rates risk. Custodian of the cash/liquid assets and manages its investments in securities and market instruments
- Has an experienced sales team which structures and sells Treasury, foreign exchange and interest rate hedging instruments to cater to the evolving needs of the Bank's customers.
- Financial Institutions division manages the correspondent relationships with local and international banks.

Islamic Banking

- Offer a full suite of Islamic Products and services through Alizz Islamic Bank (AIB), a full fledge Islamic bank, following the acquisition in 2020.
- AIB aims to be the leader in Islamic financing solutions in Oman, providing corporate and retail banking solutions to its customer base.
- AIB has its own Board of Directors, independent Sharia Supervisory Board, separate business infrastructure, employees and systems

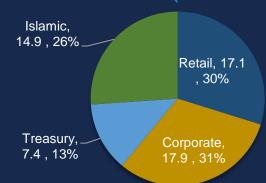
Assets (OMR M)



Liabilities (OMR M)

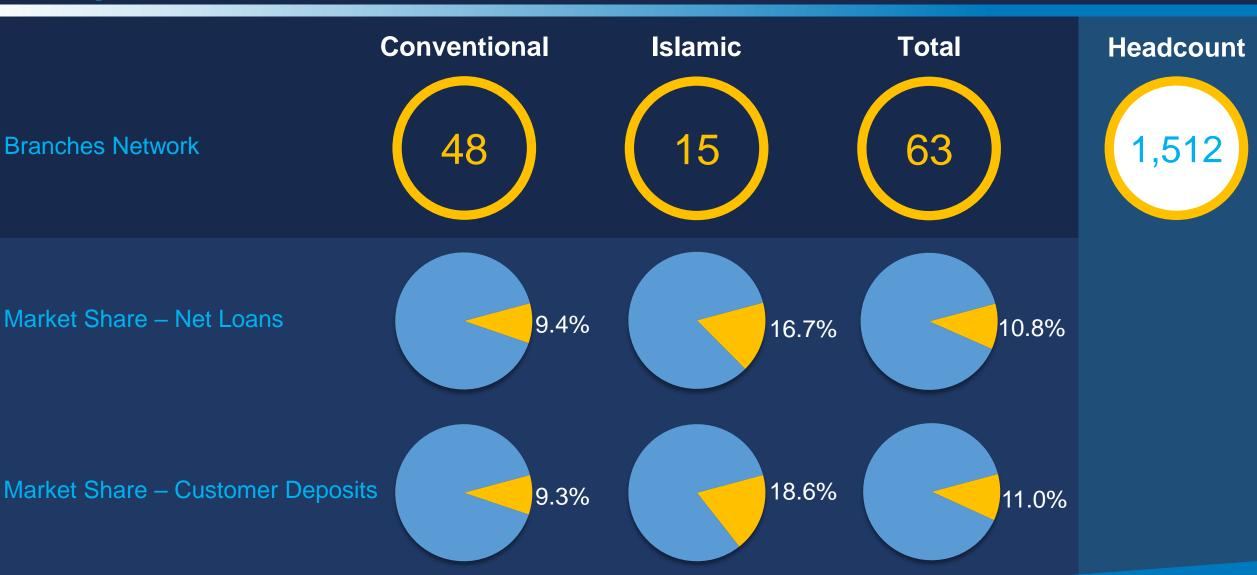


Income (OMR M)





Footprint





- 1 Operating Environment
- 2 Oman Arab Bank Overview
- 3 Financial Performance
- 4 Appendix



Financial Highlights (1H22 vs. 1H21)




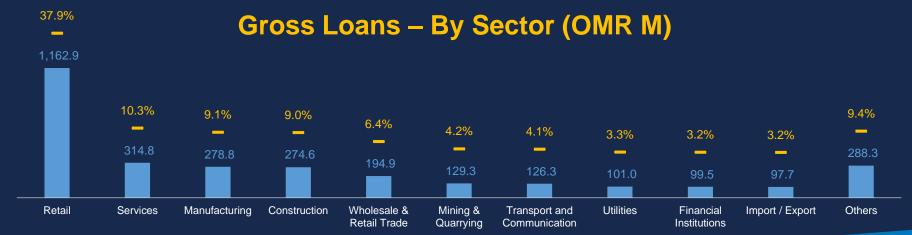


^{1.} Excluding the insurance claim of OMR5.9M

Loans and Advances



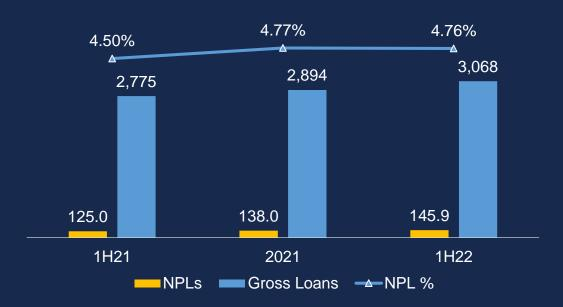




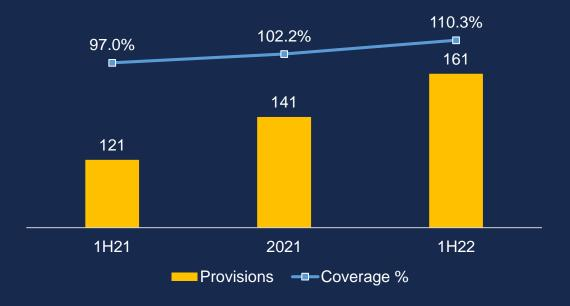


Assets Quality

Non-Performing Loans (OMR M)



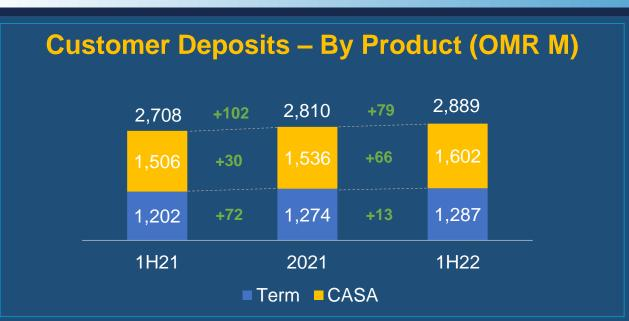
Provisions (OMR M) & Coverage Ratio



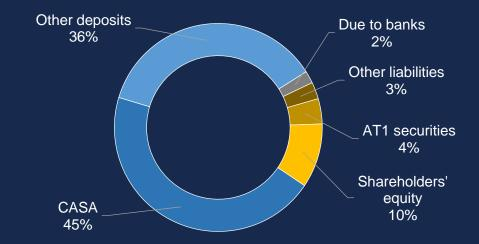
- Prudent approach in recognizing the problematic facilities following the pandemic
- Focus on high quality assets while growing the credit book
- Provisions have been proactively managed to ensure adequate coverage ratio for the delinquent facilities




Funding and Liquidity



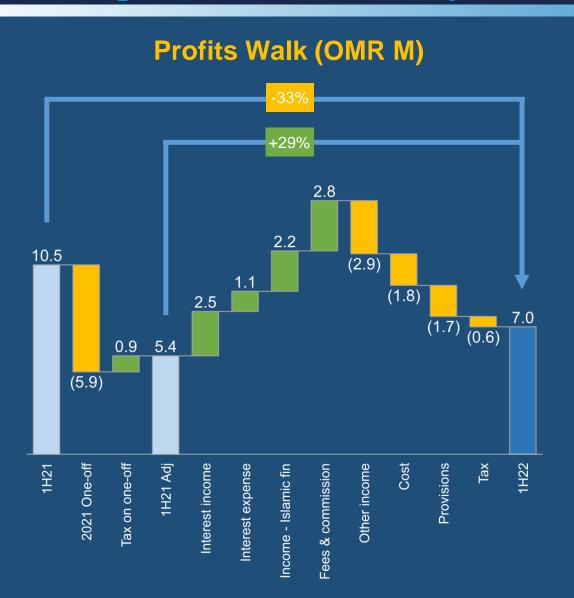


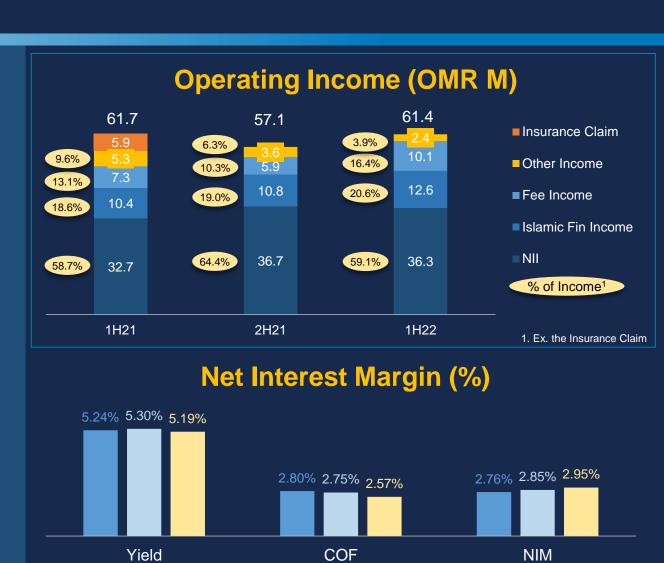






Earning and Profitability



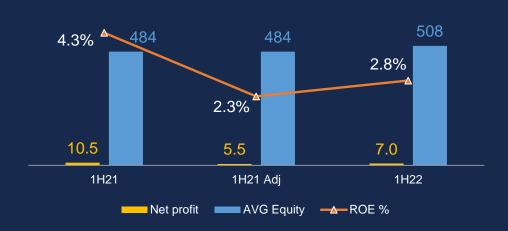


■1H21 ■2021 ■1H22

Earning and Profitability



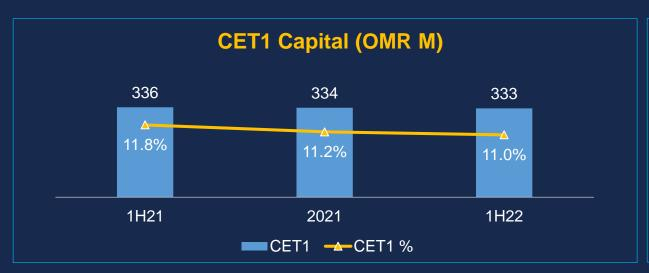
Return on Equity (%)

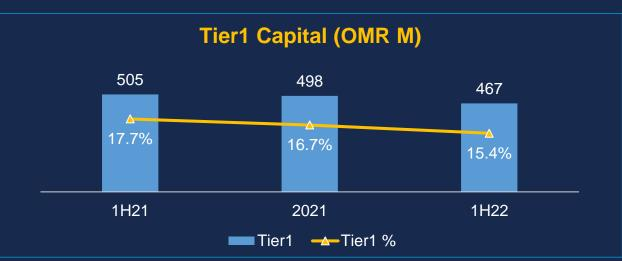


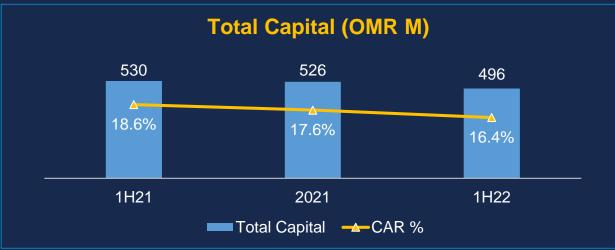
- Return on Equity excluding the insurance claim of OMR5.9M increased from 2.3% in 1H21 to 2.8% in 1H22
- Returns are impacted by the increase in cost of risk

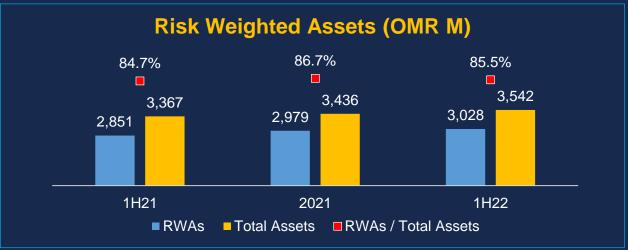


Capitalization











- 1 Operating Environment
- 2 Oman Arab Bank Overview
- 3 Financial Performance
- 4 Appendix



Profit and Loss Summary

| OMR M | 1H21 | 1H22 | VAR | Growth |
|---------------------------------------|--------|--------|-------|--------|
| Interest income | 58.6 | 61.1 | 2.5 | 4% |
| Interest expense | (25.9) | (24.8) | 1.1 | -4% |
| Net interest income | 32.7 | 36.3 | 3.6 | 11% |
| Net income from Islamic financing | 10.4 | 12.6 | 2.2 | 22% |
| Net fee and commission income | 7.3 | 10.1 | 2.8 | 38% |
| Net income from investment securities | 3.3 | 0.1 | (3.1) | -95% |
| Other operating income | 8.0 | 2.3 | (5.7) | -72% |
| OPERATING INCOME | 61.7 | 61.4 | (0.3) | 0% |
| OPERATING EXPENSES | (34.8) | (36.6) | (1.8) | 5% |
| OPERATING PROFIT | 26.8 | 24.8 | (2.0) | -8% |
| Net allowance for credit losses | (14.6) | (16.4) | (1.7) | 12% |
| PROFIT BEFORE TAX | 12.2 | 8.4 | (3.8) | -31% |
| Income tax expense | (1.7) | (1.4) | 0.3 | -19% |
| NET PROFIT | 10.5 | 7.0 | (3.4) | -33% |



Balance Sheet Summary

| OMR M | 2021 | 1H22 | VAR | Growth |
|--|---------|---------|--------|--------|
| ASSETS | | | | |
| Cash and balances with Central Bank | 188.9 | 132.7 | (56.3) | -30% |
| Due from banks | 51.0 | 57.1 | 6.1 | 12% |
| Loans, advances and financing to customers - net | 2,753.4 | 2,907.1 | 153.7 | 6% |
| Investment securities | 302.5 | 305.7 | 3.2 | 1% |
| Intangibles | 7.2 | 7.1 | (0.2) | -2% |
| Property and equipment | 43.3 | 41.2 | (2.1) | -5% |
| Other assets | 89.3 | 91.2 | 1.8 | 2% |
| TOTAL ASSETS | 3,435.7 | 3,542.0 | 106.3 | 3% |
| LIABILITIES | | | | |
| Due to banks | 13.4 | 68.1 | 54.8 | 410% |
| Customer deposits | 2,810.4 | 2,888.5 | 78.1 | 3% |
| Other liabilities | 87.5 | 92.9 | 5.3 | 6% |
| TOTAL LIABILITIES | 2,911.3 | 3,049.5 | 138.2 | 5% |
| EQUITY | | | | |
| Share capital | 166.9 | 166.9 | 0.0 | 0% |
| Share premium | 36.6 | 36.6 | 0.0 | 0% |
| Legal reserve | 46.9 | 46.9 | 0.0 | 0% |
| General reserve | 25.6 | 25.6 | 0.0 | 0% |
| Special reserve | 3.8 | 3.8 | 0.0 | 0% |
| Fair value reserve | (1.1) | (4.4) | (3.3) | 307% |
| Impairment reserve | 9.1 | 9.1 | 0.0 | 0% |
| Retained earnings | 67.7 | 69.1 | 1.5 | 2% |
| Total Shareholders' Equity | 355.5 | 353.7 | (1.8) | -1% |
| Perpetual Tier 1 capital securities | 168.8 | 138.8 | (30.0) | -18% |
| TOTAL EQUITY | 524.3 | 492.5 | (31.8) | -6% |
| TOAL EQUITY AND LIABILITIES | 3,435.7 | 3,542.0 | 106.3 | 3% |



Thank You

